scientific reports



OPEN Warmth and competence perceptions of key protagonists are associated with containment measures during the COVID-19 pandemic: Evidence from 35 countries

Maria-Therese Friehs¹, Patrick F. Kotzur², Christine Kraus¹, Moritz Schemmerling¹, Jessica A. Herzig¹, Adrian Stanciu³, Sebastian Dilly¹, Lisa Hellert¹, Doreen Hübner¹, Anja Rückwardt¹, Veruschka Ulizcay¹, Oliver Christ¹, Marco Brambilla⁴, Jonas De keersmaecker⁵, Federica Durante⁴, Jessica Gale⁶, Dmitry Grigoryev⁷, Eric R. Igou⁸, Nino Javakhishvili⁹, Doris Kienmoser¹, Gandalf Nicolas¹⁰, Julian Oldmeadow¹¹, Odile Rohmer¹², Bjørn Sætrevik¹³, Julien Barbedor¹⁴, Franco Bastias¹⁵, Sebastian B. Bjørkheim¹³, Aidos Bolatov¹⁶, Nazire Duran², Andrej Findor¹⁷, Friedrich Götz¹⁸, Sylvie Graf¹⁹, Anna Hakobjanyan²⁰, Georgios Halkias²¹, Camellia Hancheva²², Martina Hřebíčková¹⁹, Matej Hruška¹⁷, Shenel Husnu²³, Kamoliddin Kadirov²⁴, Narine Khachatryan²⁰, Francisco G. Macedo²⁵, Ana Makashvili⁹, Maylin Martínez-Muñoz¹⁵, Eric Mercadante¹⁸, Luiza Mesesan Schmitz²⁶, Andreas Michael²⁷, Nozima Mullabaeva²⁸, Félix Neto²⁹, Joana Neto³⁰, Merve Ozturk², Svitlana Paschenko³¹, Agnieszka Pietraszkiewicz³², Charis Psaltis²⁷, Yuting Qiu², Mirjana Rupar^{19,37}, Adil Samekin³³, Katharina Schmid⁵, Sabine Sczesny³², Yiwen Sun², Annika M. Svedholm-Häkkinen³⁴, Aleksandra Szymkow³⁵, Enoch Teye-Kwadjo³⁶, Claudio V. Torres²⁵, Luc Vieira¹²,

¹FernUniversität in Hagen, Hagen, Germany. ²Department of Psychology, Durham University, South Road, Durham DH1 3LE, UK. ³GESIS Leibniz-Institut für Sozialwissenschaften, Mannheim, Germany. ⁴University of Milano-Bicocca, Milan, Italy. ⁵Esade, Ramon Llull University, Barcelona, Spain. ⁶University of Canterbury, Christchurch, New Zealand. ⁷HSE University, Moscow, Russia. ⁸University of Limerick, Limerick, Ireland. ⁹Ilia State University, Tbilisi, Georgia. ¹⁰Rutgers University, New Brunswick, USA. ¹¹Swinburne University of Technology, Melbourne, Australia. 12 University of Strasbourg, Strasbourg, France. 13 University of Bergen, Bergen, Norway. ¹⁴Université Catholique de Louvain, Louvain-la-Neuve, Belgium. ¹⁵Universidad Católica de Cuyo/National Scientific and Technical Research Council, San Juan, Argentina. ¹⁶Astana Medical University, Astana, Kazakhstan. ¹⁷Comenius University in Bratislava, Bratislava, Slovakia. ¹⁸The University of British Columbia, Vancouver, Canada. ¹⁹The Czech Academy of Sciences, Prague, Czechia. ²⁰Yerevan State University, Yerevan, Armenia. ²¹Copenhagen Business School, Frederiksberg, Denmark. ²²Sofia University "St. Kliment Ohridski", Sofia, Bulgaria. ²³Eastern Mediterranean University, Famagusta, Cyprus. ²⁴University of Innovative and Social Economics, Tashkent, Uzbekistan. ²⁵University of Brasília, Bras Brasov, Brasov, Romania. ²⁷University of Cyprus, Nicosia, Cyprus. ²⁸National University of Uzbekistan, Tashkent, Uzbekistan. ²⁹University of Porto, Porto, Portugal. ³⁰Universidade Portucalense, Porto, Portugal. ³¹Taras Shevchenko National University of Kyiv, Kyiv, Ukraine. ³²University of Bern, Bern, Switzerland. ³³M. Narikbayev KAZGUU University, Astana, Kazakhstan. 34Tampere University, Tampere, Finland. 35SWPS University of Social Sciences and Humanities, Warsaw, Poland. 36 University of Ghana, Accra, Ghana. 37 Jagiellonian University, Krakow, Poland. 38These authors contributed equally: Maria-Therese Friehs and Patrick F. Kotzur. [™]email: maria-therese.friehs@fernuni-hagen.de

Illia Yahiiaiev31 & Vincent Yzerbyt14

It is crucial to understand why people comply with measures to contain viruses and their effects during pandemics. We provide evidence from 35 countries ($N_{\rm total}$ = 12,553) from 6 continents during the COVID-19 pandemic (between 2021 and 2022) obtained via cross-sectional surveys that the social perception of key protagonists on two basic dimensions—warmth and competence—plays a crucial role in shaping pandemic-related behaviors. Firstly, when asked in an open question format, heads of state, physicians, and protest movements were universally identified as key protagonists across countries. Secondly, multiple-group confirmatory factor analyses revealed that warmth and competence perceptions of these and other protagonists differed significantly within and between countries. Thirdly, internal meta-analyses showed that warmth and competence perceptions of heads of state, physicians, and protest movements were associated with support and opposition intentions, containment and prevention behaviors, as well as vaccination uptake. Our results have important implications for designing effective interventions to motivate desirable health outcomes and coping with future health crises and other global challenges.

Pandemics are large-scale outbreaks of infectious diseases that have major detrimental consequences for many people around the globe, with the potential to cause social, political, and cultural changes¹. The COVID-19 pandemic triggered by a novel coronavirus discovered in December 2019 was no different: Having spread globally in a matter of weeks, numerous counter-measures were imposed, including vaccination campaigns once suitable vaccines were available². Additionally, and importantly, previously unfamiliar individuals, groups, social movements, and organizations arose in public discourses regarding COVID-19³.⁴, creating new divides in many contemporary societies—between those who supported and those who opposed COVID-19 prevention measures⁵.⁶. Understanding why people approve of, reject, or comply with measures aimed at reducing the spread of contagious viruses or the severity of infections is important for researchers, policymakers, and those who instantiate such measures. Such an understanding could help us to effectively cope with future pandemics and serve as a starting point to design effective interventions to motivate desirable health outcomes.

Previous studies suggest a number of factors that influence the degree to which people in different societies support or reject COVID-19 pandemic-related health behaviors, such as self-interest, pro-sociality, religiosity, conspiracy beliefs, trust, national identification, perceived effectiveness, and quality of institutions^{7–14}. In this paper, we add to this literature by arguing that to understand why people support or oppose certain measures, it is crucial to understand: (I) which individuals, groups, social movements, or organizations (referred to as 'protagonists' in the following) people identify as relevant, and (II) how people perceive these protagonists. Indeed, previous research suggests that social perceptions of protagonists are related to containment behaviors: For instance, more benevolent social perceptions of the elderly, as vulnerable protagonists who were disproportionately affected by the pandemic, were associated with more containment behaviors in Italy during the COVID-19 pandemic. The less benevolent the perception of Chinese people (protagonists perceived to be partially responsible for the outbreak of the virus) during the pandemic, the more the endorsement of restrictive policies in a UK sample¹⁶. Lastly, it has been suggested that trust in institutions, such as governments and health experts, positively predicts compliance with measures recommended by these institutions^{17–19}.

Despite these first indications about the relationship between the social perception of protagonists and preventive behaviors, little is known about which protagonists are particularly salient in the COVID-19 pandemic, how they are generally evaluated, and how these perceptions relate to pandemic-related behaviors. This knowledge would provide a valuable sense of whose statements and actions people deem most important in the pandemic, and how their evaluations are reflected in the adherence of pandemic-related behaviors. The present study addresses this gap by investigating societally shared perceptions of relevant protagonists in the COVID-19 pandemic and their correlates with pandemic-related behaviors in 35 countries across six continents.

We base our study on the stereotype content model (SCM)²⁰ and its extension²¹, which provide a well-established paradigm to investigate societally shared perceptions²². Originally, the SCM was designed to shed light on societally shared perceptions of social groups in general²⁰, and has been adapted to investigate domain-specific social perceptions, including migrants^{23,24}, occupations^{25,26}, or institutions and brands²⁷. Recently, the model has been found to be compatible with other prominent models of social perceptions²².

The SCM²⁰ suggests that people make sense of the social world by addressing two fundamental questions when evaluating protagonists: Are their intentions generally perceived as friendly or hostile? And are they capable of enacting their (friendly or hostile) intentions? These evaluations translate into warmth and competence perceptions, respectively, on which the social perception of protagonists can vary independently. Decades of research have shown that these two dimensions are fundamental to social perception and jointly predict a wide range of outcomes²⁸. Importantly, the model has been extended to suggest that warmth and competence perceptions also engender behavioral intentions toward protagonists²¹: Higher regard on warmth and competence leads to more facilitation (e.g., supporting), whereas lower regard on these dimensions leads to more harm (e.g., ignoring)²⁹. (The original studies theorized that warmth and competence are each associated with intentions differing in their intensities and directness²¹. Empirically, both warmth and competence correlate with facilitation and harm intention^{23,30}, which is why we propose a more parsimonious approach refraining from such distinctions here).

The model has been designed to predict behavioral intentions towards protagonists, which we also intend to do in this study to gain insights into the relationship between social perceptions and protagonist-specific intentions. Crucially, we also go beyond this model by suggesting that social perceptions of protagonists relevant to

the COVID-19 pandemic can also help us to understand more general pandemic-related behaviors. Following Tajfel and Turner's³¹ seminal work on categorization and identity, we argue that protagonists salient within the pandemic context are associated with specific positions towards pandemic-related health behaviors (e.g., whether they are in favor or against containment behaviors). This position may or may not align with people's own position on the behaviors (what Tajfel and Turner³¹ called a self-categorization prototype). When these positions align—that is, when protagonists' positions are perceived to be more compatible with individuals' own beliefs—people will evaluate protagonists more favorably on stereotype content dimensions³². Favorable evaluations of a protagonist who supports a certain health-related behavior may promote the same behavior in the evaluator. This is because people strive to achieve prototypical behavior shown by protagonists who are considered societal and ingroup prototypes (high warmth and high competence groups^{20,31}. Indeed, previous research on COVID-19 related behaviors emphasized the special role of trust (e.g. ¹⁰), related to warmth. Moreover, people are more likely to engage in certain behaviors if there is a sense of collective efficacy^{33,34}, which we argue is fed by protagonists' competence perceptions.

For example, heads of state, who are undoubtedly major protagonists actively engaged in managing the pandemic, are generally known to advocate preventive and curative measures³⁵. (Notable exceptions were the then-heads of state of the US and Brazil, Trump and Bolsonaro respectively, who downplayed the impact of the virus in the early stages of the pandemic³⁷). We argue that the perception of heads of state as well-intentioned (high warmth) and capable (high competence) should correspond with higher adherence to pandemic-related health behaviors propagated by this protagonist. Medical experts, such as physicians, are another example of protagonists actively engaged in managing the pandemic, generally known to advocate pandemic-related health behaviors^{36,37}. Similarly, we argue that the social perception of physicians as well-intentioned (high warmth) and capable (high competence) should correspond with higher engagement in pandemic-related health behaviors. Finally, anti-vaccination protest movements across the globe are known to have the prototypical position of being skeptical of pandemic-related behaviors³⁸. Accordingly, the perception of anti-vaccination movements as having the best intentions (high warmth) and being capable of carrying out their intentions (high competence) should align with low commitment to pandemic-related behaviors. The attitude-behavior link is strongest when both are on the same level of specificity ³⁹⁻⁴¹. Accordingly, we expect the associations between the specific perceptions of protagonists and specific behaviors which are targeted at the protagonist in question (e.g., supporting or opposing the protagonist) to be larger than the association with general pandemic-related behavior. As such, we argue and test the assumption that the social perception of relevant protagonists during a pandemic corresponds with the support or opposition to pandemic-related behaviors.

While pursuing these goals, we acknowledge that pandemics, such as the COVID-19 pandemic, are global phenomena. Despite the global reach, decades of cross-cultural psychological research suggest that generalizations from one country context to another are not always warranted⁴². Additionally, responses to the pandemic have significantly varied in terms of nature, promptness, and extent, which does not permit us to generalize from one context to another without empirical validation. To avoid falling prey to potential biases associated with exclusively focusing on selected WEIRD (Western, educated, industrial, rich and democratic) samples⁴², we base our research on 35 countries from six continents that were affected by the pandemic.

To summarize: (I) We identified relevant protagonists who were salient during the COVID-19 pandemic; we investigated how these protagonists were perceived on SCM dimensions warmth and competence—both (II) how their perceptions differed within countries, and (III) how the perceptions of selected key protagonists varied between countries; finally, (IV) we examined how these perceptions related to pandemic-related behaviors—both more generally, and targeted at specific protagonists. Our pre-registered hypotheses are that high warmth and competence evaluations of protagonists generally in favor of protective measures (e.g., heads of state, physicians) will be associated with support of pandemic-related behaviors, such as engaging in preventive measures or receiving vaccinations, whereas high warmth and competence evaluations of protagonists rejecting protective measures (e.g., protest movements) will be associated with opposition to these measures.

Results

We present comprehensive and country-specific results in a ShinyApp, https://jaherzig.shinyapps.io/Covid19-Protagonists. To identify protagonists who are perceived as most salient in the COVID-19 pandemic, we asked $N_{\text{total}} = 1016$ participants (ns = 20-48 per country) in a pilot study to use an open-ended format to nominate protagonists they felt were most relevant in their country^{43,44}. The twelve most prominent protagonists for each country are summarized in the ShinyApp, tab "Who are relevant protagonists?" subtab "Protagonist labels". Total and relative frequencies of these protagonists are graphically and numerically summarized in the subtab "Nominated protagonist categories". Heads of state, health staff, and protest movements, under which we subsume any locally relevant COVID-19 denial, protest, conspiracy theorist or anti-vaccination movement, were the most prevalent protagonists across all countries. The most common health staff protagonist was physicians, with very few exceptions. We thus use this protagonist label in the following, and highlight in the supplementary materials whenever a different label was used. Other protagonists who were mentioned (in the order of relative frequency) were: protagonists of national and local governments; health experts and scientists; protagonists associated with the ministry of health and representatives; civil protection (military and police); social institutions and volunteer or humanitarian work; media and press; vulnerable groups; protagonists associated with the education or economic sector; politicians in general; and the church.

To investigate the social perception of these protagonists *within* countries in terms of the benevolence of their intentions (warmth) and capability to enact intentions (competence), we asked $N_{\rm total} = 11,537$ participants (ns = 205-665 per country) to evaluate the twelve most prominent protagonists of each country on warmth and competence dimensions. These protagonists—with very few exceptions—always included the heads of state,

physicians, and a protest movement, as well as nine important country-specific protagonists who emerged from the pilot study and were thus deemed particularly relevant to the respective context. (In China and Uzbekistan, no protest movement was listed as protagonist. In Cyprus (Turkish Cypriot Community), the head of state was omitted, because there was no elected political leader at the time of data collection). We conducted latent mean comparisons of warmth and competence perceptions within countries using the alignment procedure⁴⁵, which are graphically depicted in the tab "How are protagonists perceived within countries?" subtab "Stereotype content model", and numerically summarized in the subtab "Latent mean values" in the ShinyApp. Analyses, codes and outputs can be found in OSM-3 on the OSF project page. Of note, heads of state overwhelmingly received comparatively negative warmth and competence evaluations (except in China, Germany, Italy, Russia, USA and Uzbekistan). Physicians received comparatively positive evaluations on both warmth and competence dimensions across all countries. Protest movements were consistently negatively evaluated on warmth and competence across all investigated countries.

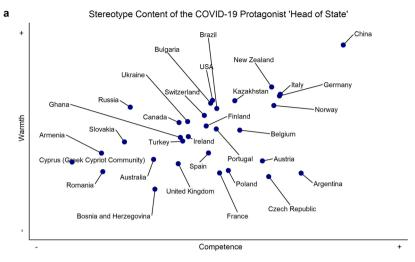
To examine how the social perceptions of heads of state, physicians, and protest movements differed *between* countries, we conducted latent mean comparisons of warmth and competence perceptions for each of the protagonists separately across countries, again using the alignment procedure. We display the results graphically in Fig. 1a–c and in the tab "How are protagonists perceived between countries?" subtab "Stereotype content model", and numerically in the subtab "Latent mean values" in the ShinyApp. Analyses, codes and outputs can be found in OSM-4. Although heads of state were overall perceived rather negatively *within* countries, they were evaluated most positively in China, New Zealand, Italy, Germany, and Norway, and most negatively in Romania, Armenia, Bosnia-Herzegovina, Slovakia, and Australia. Although physicians were generally among the most highly evaluated groups *within* countries, they were evaluated most positively in China, Cyprus (Turkish Cypriot Community), Belgium, Canada, Australia, Austria, Spain, Portugal, and Czech Republic, most negatively in Bosnia-Herzegovina, Kazakhstan, Finland, Georgia, Russia, Armenia, and Uzbekistan. Finally, although protest movements were overall perceived rather negatively *within* countries, they were evaluated most positively in Ghana, France, Armenia, Ukraine, Bulgaria, and Kazakhstan, and evaluated least positively in Portugal, Italy, Spain, United Kingdom, Germany, and Australia.

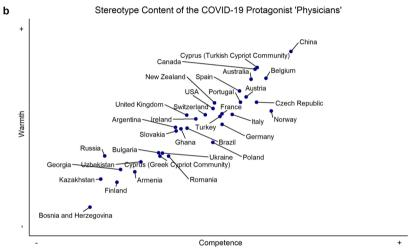
Finally, to investigate to what extent social perceptions of the key protagonists heads of state, physicians, and protest movements were linked to pandemic-related health behaviors, we separately correlated warmth and competence perceptions of each of the protagonists with support and opposition measures of the respective protagonist, with the degree to which participants adhered to prevention behaviors, and with vaccination behaviors for each country. We then ran a series of meta-analyses to obtain the overall mean association (Mr) between the social perception and each of the behavioral (intention) variables for each of the protagonists separately. Results are summarized in Tables 1, 2 and 3 and in the "How does the social perception of protagonists correlate with pandemic-related behaviors?" Tab of the ShinyApp. Analyses, codes and outputs can be found in OSM-5. As predicted in our pre-registered hypotheses, positive warmth and competence evaluations were related to more support of all protagonists, $Mrs_{Warmth} = 0.514 - 0.650$, $Mrs_{Competence} = 0.471 - 0.591$, and less opposition to them, $Mrs_{Warmth} = -0.324$ to -0.514, $Mrs_{Competence} = -0.281$ to -0.443. Additionally, as predicted, positive warmth and competence evaluations of protagonists in favor of protective measures (heads of state, physicians) were associated with support of pandemic-related behaviors, including engaging in more preventive measures, $Mrs_{Warmth} = 0.108 - 0.141$, $Mrs_{Competence} = 0.087 - 0.142$, and receiving a vaccination, $Mrs_{Warmth} = 0.127 - 0.162$, $Mrs_{Competence} = 0.103 - 0.138$. In contrast, positive warmth and competence evaluations of the protagonist against protective measures (protest movement) was associated with opposition of the same. As such, positive warmth and competence evaluations were associated with engaging in less preventive measures, $Mr_{\text{Warmth}} = -0.236$, $Mr_{\text{Competence}} = -0.184$, and less intention to get vaccinated, $Mr_{\text{Warmth}} = -0.315$, $Mr_{\text{Competence}} = -0.264$. All metaanalytic relationships were significant with $p_{\text{two-sided}} < 0.001$, using both a fixed-effect and random-effect approach. As suggested, associations between warmth and competence perceptions and opposition and support of the protagonists were stronger than those between warmth and competence perceptions and other pandemic-related behaviors, |Mrs| = 0.281 - 0.650 versus |Mrs| = 0.087 - 0.315. Chi-square tests for heterogeneity were significant for all associations, suggesting substantial variability in the size of effects between countries. Some of the variability does not come as a surprise: For instance, whereas most heads of state endorsed preventive measures and vaccinations strongly, Brazil's then-president Bolsonaro was known for opposing such behaviors⁴⁶. In line with our theorizing, higher warmth and competence perceptions of Bolsonaro were associated with significantly less engagement in preventive measures, and less vaccination behavior in the Brazilian sample.

Discussion

The COVID-19 pandemic brought about significant global changes, including new societal divides between supporters and opposers of pandemic-related measures. To understand why people support or oppose pandemic-related measures, it is important to understand (I) which individuals, groups, social movements, or organizations ('protagonists') people perceive as relevant, and (II) how they are perceived. Acknowledging the global reach of the pandemic, we conducted our research in 35 countries to address these questions.

Three protagonists were perceived as particularly relevant in the COVID-19 pandemic—heads of state, physicians, and protest movements. Indeed, in many of the 35 countries included in this study, these three featured heavily in headlines and drove the narratives related to COVID-19. Heads of state (re)presented policies that oftentimes had direct and immediate effect on peoples' lives. Physicians and medical personnel provided expert advice to navigate this new health crisis and were at the forefront of actively managing it, such as by taking care of those who fell severely ill or by administering vaccines. Protest movements, despite representing a minority opinion in all countries, provided a different perspective to the dominant narrative, and offered alternative ways of thinking about causes, consequences and severity of the pandemic. The fact that the same three protagonists





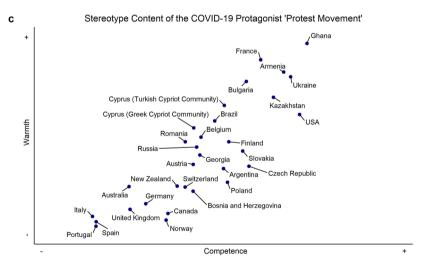


Figure 1. (a) The perception of the protagonist 'heads of state' on warmth and competence dimensions across countries. *Note.* Cyprus (Turkish Cypriot Community) was not included because there was no elected leader at the time of data collection. Georgia and Uzbekistan were not included due to poor model fit. (b) The perception of the protagonist 'physicians' on warmth and competence dimensions across countries. (c) The perception of the protagonist 'protest movements' on warmth and competence dimensions across countries. *Note.* Protest movements were not perceived as relevant protagonists in China and Uzbekistan and thus not included in this research. Ireland and Turkey were not included due to poor model fit.

		Support inte of State) asso	entions (Heads ociated with	Opposition (Heads of St with	intentions ate) associated		o prevention sociated with	Vaccination behavior associated with		
Country	N	Warmth	Competence	Warmth	Competence	Warmth	Competence	Warmth	Competence	
Argentina	273	.644	.589	512	473	.074	.079	.099	.101	
Armenia	286	.424	.369	292	336	.123	.086	.174	.002	
Australia	205	.639	.657	191	240	077	072	025	001	
Austria	311	.512	.515	170	237	001	.059	004	.081	
Belgium	316	.770	.760	588	577	.298	.323	.388	.358	
Bosnia and Herzegovina	293	.280	.349	199	197	031	054	028	096	
Brazil	665	.831	.817	652	641	247	210	109	094	
Bulgaria	227	.708	.590	305	340	.238	.295	.306	.182	
Canada	366	.494	.627	.026	.088	.055	.038	012	012	
China	255	.547	47 .522		109	.148	.098	.122	.181	
Cyprus (GCC)	285	.604	.602	446	412	.195	.191	.332	.329	
Cyprus (TCC)	NA	NA	NA	NA	NA	NA	NA	NA	NA	
Czech Republic	407	.276	.227	053	.007	.075	.030	.048	002	
Finland	293	.820	.811	705	688	.402	.321	.544	.466	
France	287	.802	.682	689	630	.380	.345	.582	.517	
Georgia	286	.654	.606	393	298	043	015	184	229	
Germany	351	.650	.525	578	506	.410	.348	.441	.321	
Ghana	309	.580	.525	016	.015	.084	.128	.159	.093	
Ireland	535	.618	.649	076	041	.101	.076	.112	.082	
Italy	290	.441	.293	197	151	.001	033	.211	.174	
Kazakhstan	270	.614	.587	177	179	.092	.125	021	069	
New Zea- land	288	.786	.733	464	386	.310	.259	.033	.048	
Norway	238	.626	.586	183	122	056	103	048	<.001	
Poland	436	.387	.266	002	.054	.038	016	018	.005	
Portugal	293	.624	.577	433	436	.046	.104	.090	.116	
Romania	307	.746	.691	355	225	.138	.091	.090	.115	
Russia	325	.780	.682	330	312	.050	.019	.139	.185	
Slovakia	357	.834	.740	433	386	.288	.284	.405	.383	
Spain	327	.650	.527	376	267	.168	.050	.146	.133	
Switzerland	347	.721	.604	169	003	.186	.184	.254	.120	
Turkey	330	.536	.612	220	225	.146	.154	023	.008	
United Kingdom	339	.400	.349	103	026	027	092	.087	.112	
Ukraine	453	.670	.596	463	382	.040	088	087	066	
USA	306	.707	.644	132	047	.134	.079	.196	.107	
Uzbekistan	384	.421	.416	309	274	.213	.207	.081	.045	
Fixed effects	approa	ch	I	ı	ı	ı	ı	1	1	
M r _z		.753	.680	337	289	.109	.087	.128	.104	
M r		.637	.591	324	281	.108	.087	.127	.103	
		63.434	59.008	-31.542	-27.355	11.624	9.533	13.193	10.861	
Combined Z		p<.001	p<.001	p<.001	p<.001	p<.001	p<.001	p < .001	p < .001	
Heteroge-		757.583(33)	631.188(33)	701.020(33)	705.260(33)	277.209(33)	253.605(33)	427.858(33)	322.836(33)	
neity test (Chi-square)		p<.001	p<.001	p < .001	p<.001	p<.001	p<.001	p < .001	p<.001	
Random effe	cts app	roach								
One-sample		23.302(33)	22.133(33)	-8.716(33)	-7.383(33)	4.645(33)	3.941(33)	4.151(33)	3.840(33)	
t-test		p<.001	p<.001	p<.001	p<.001	p<.001	p<.001	p<.001	p<.001	

Table 1. Relationships between warmth and competence perceptions of the protagonist 'heads of state' with pandemic-related behavioral intentions and behaviors within and across 35 countries. TCC represents Turkish Cypriot Community, GCC represents Greek Cypriot Community. $M r_z$ = weighted mean r (Fisher's z transformed). M r = weighted mean r (converted from r_z to r). Small (r = .10), medium (r = .30), or large (r = .50) (cf. r = .70).

		Support inte (Physicians) with		Opposition i (Physicians) with			to prevention	Vaccination behavior associated with		
Country	N	Warmth	Competence	Warmth	Competence	Warmth	Competence	Warmth	Competence	
Argentina	273	.460	.409	537	402	.011	.019	.076	044	
Armenia	286	.279	.289	233	189	.135	.145	.100	.077	
Australia	205	.709	.501	392	135	.226	.253	.369	.293	
Austria	311	.635	.539	562	607	.245	.199	.261	.269	
Belgium	316	.523	.488	262	368	.104	.161	.084	.212	
Bosnia and Herzegovina	293	.496	.438	396	385	.072	020	.136	.066	
Brazil	665	.410	.442	281	312	.121	.113	.086	.089	
Bulgaria	227	.479	.455	436	365	.192	.240	.171	.093	
Canada	366	.420	.384	234	313	.089	.100	.001	098	
China	255	.316	.335	105	105073		.111	.054	.096	
Cyprus (GCC)	285	.633	.625	490	488	.241	.267	.481	.521	
Cyprus (TCC)	295	.612	.577	360	390	005	.039	.069	.092	
Czech Republic	407	.576	.505	393	294	.093	021	.201	.074	
Finland	293	.787	.743	642	644 .304 .2		.274	.445	.457	
France	287	.505	.574	617	676	.178	.303	.351	.397	
Georgia	286	.536	.534	357	329	.304	.321	.074	.011	
Germany	351	.379	.385	229	314	.118	.165	.096	.207	
Ghana	309	.366	.365	245	225	.205	.190	.020	020	
Ireland	535	.579	.592	304	315	.183	.204	.163	.108	
Italy	290	.090	.006	047	117	055	057	.070	.050	
Kazakhstan	270	.607	.487	194	096	.002	.010	040	137	
New Zealand	288	.588	.553	564	534	.194	.158	.207	.110	
Norway	238	.510	.547	240	351	.021	016	.025	.027	
Poland	436	.309	.330	.021	072	.105	.139	.025	.057	
Portugal	293	.569	.541	436	404	.070	.053	.159	.129	
Romania	307	.580	.605	396	421	.177	.214	.218	.181	
Russia	325	.462	.469	311	329	.161	161 .141		.143	
Slovakia	357	.717	.620	497	529	.304 .307		.376	.364	
Spain	327	.527	.485	387	487	.126	.128	.305	.259	
Switzerland	347	.667	.592	258	224	.255	.279	.201	.134	
Turkey	330	.411	.469	167	218	.145	.172	.243	.295	
United Kingdom	339	.545	.398	312	230	.016	.023	.166	.114	
Ukraine	454	.524	.303	286	165	.181	.133	.198	.152	
USA	306	.449	.310	180	099	.127	.081	.115	.015	
Uzbekistan	383	.440	.452	196	241	.142	.148	.128	.103	
Fixed effects a	approac	ch								
M r _z		.568	.511	337	330	.143	.143	.164	.139	
M r		.514	.471	325	319	.142	.142	.162	.138	
Combined Z		53.723	49.714	-34.671	-34.355	14.923	15.133	17.355	14.783	
Comonica Z		p<.001	p < .001	p < .001	p<.001	p < .001	p < .001	p<.001	p < .001	
Heterogene- ity test (Chi-		378.320(34) p<.001	303.594(34) p<.001	354.224 (34) p<.001	381.468(34) p<.001	89.097(34) p<.001	115.932(34) p<.001	185.677(34) p<.001	247.486(34) p<.001	
square)		1	P < .001	P ~ .001	P < .001	P < .001	P < .001	P < .001	P < .001	
Random effec	ts appi		20.052(2.1)	10.40=/0.0	11.010/20	0.020(2.1)	0.100/2.0	E (E2(2.1)	F (10/2 !)	
One-sample t-test		21.664(34)	20.852(34)	-12.487(34)	-11.918(34)	9.039(34)	8.109(34)	7.672(34)	5.642(34)	
1-1001		p < .001	p < .001	p < .001	p<.001	p < .001	p<.001	p < .001	p < .001	

Table 2. Relationships between warmth and competence perceptions of the protagonist 'physicians' with pandemic-related behavioral intentions and behaviors within and across 35 countries. TCC represents Turkish Cypriot Community, GCC represents Greek Cypriot Community. $M r_z$ = weighted mean r (Fisher's z transformed). M r = weighted mean r (converted from r_z to r). Small (r = .10), medium (r = .30), or large (r = .50) (cf. r = .50).

		Support intentions (Protest movements) associated with		Opposition (Protest movassociated w	vements)		o prevention sociated with	Vaccination behavior associated with		
Country	N	Warmth	Competence	Warmth	Competence	Warmth	Competence	Warmth	Competence	
Argentina	273	.738	.670	538	488	188	182	065	084	
Armenia	286	.399	.407	162	123	054	.130	122	055	
Australia	205	.663	.492	755	599	244	241	571	392	
Austria	311	.774	.777	751	708	169	154	204	256	
Belgium	316	.731	.697	711	683	325	383	544	577	
Bosnia and Herzegovina	293	.331	.354	267	348	089	163	293	329	
Brazil	665	.588	.557	471	439	240	219	174	180	
Bulgaria	227	.617	.581	703	546	282	106	442	304	
Canada	366	.607	.514	572	564	206	209	247	165	
China	NA	NA	NA	NA	NA	NA	NA	NA	NA	
Cyprus (GCC)	285	.673	.656	596	549	279	249	511	514	
Cyprus (TCC)	295	.668	.586	162	081	.069	.071	103	096	
Czech Republic	407	.443	.173	142	087	214	042	141	006	
Finland	293	.771	.588	757	556	587	485	662	482	
France	287	.844	.839	835	814	470	512	611	664	
Georgia	286	.497	.168	451	099	199	.025	353	162	
Germany	351	.823	.747	697	647	449	390	568	492	
Ghana	309	.598	.501	365	343	.020	.053	181	079	
Ireland	535	.764	.749	566	540	211	216	302	269	
Italy	290	.202	.228	199	223	.044	061	077	116	
Kazakhstan	270	.564	.551	510	478	318	250	159	287	
New Zea- land	288	.741	.694	608	593	294	276	297	306	
Norway	238	.528	.675	424	396	229	298	231	349	
Poland	436	.498	.140	275	090	181	.008	278	049	
Portugal	293	.632	.590	454	485	210	202	120	154	
Romania	307	.490	.499	224	185	096	106	075	074	
Russia	NA	NA	NA	NA	NA	NA	NA	NA	NA	
Slovakia	357	.777	.362	230	270	440	237	574	224	
Spain	327	.588	.539	535	428	141	092	282	275	
Switzerland	347	.751	.365	567	325	333	127	414	215	
Turkey	330	.421	.436	464	448	118	095	266	251	
United Kingdom	339	.696	.450	654	419	235	077	237	174	
Ukraine	454	.731	.798	590	640	286	348	509	578	
USA	306	.831	.673	646	453	343	224	269	204	
Uzbekistan	NA	NA	NA	NA	NA	NA	NA	NA	NA	
Fixed effects	approa	nch								
M r _z		.7744	.6287	568	476	241	186	326	270	
M r		.650	.557	514	443	236	184	315	264	
Combined Z		63.852	54.312	-50.305	-43.352	-23.337	-18.055	-31.338	-26.394	
Joinbineu Z		p<.001	p<.001	p<.001	p<.001	p<.001	p<.001	p<.001	p<.001	
Heterogene- ity test (Chi-		645.263(31) p<.001	804.911(31) p<.001	747.565(31) p<.001	660.016(31) p<.001	239.096(31) p<.001	256.159(31) p<.001	426.484(31) p<.001	405.370(31) p<.001	
square)		1*	P ~ .001	P	F \.001	P ~.001	F \.001	P ~.001	P ~.001	
Random effe	cts app	1	1 < 0 = 2 (21)	12.632/2:3	10.162/21	0.061/21	(500(01)	0.501/21	0.60=(0.1)	
One-sample		22.711(31)	16.073(31)	-13.963(31)		-8.864(31)	-6.532(31)	-9.791(31)	-8.605(31)	
t-test		p < .001	p < .001	p<.001	p < .001	p<.001	p < .001	p < .001	p<.001	

Table 3. Relationships between warmth and competence perceptions of the protagonist 'protest movements' with pandemic-related behavioral intentions and behaviors within and across 35 countries. TCC represents Turkish Cypriot Community, GCC represents Greek Cypriot Community. $M r_z$ = weighted mean r (Fisher's z transformed). M r = weighted mean r (converted from r_z to r). Small (r = .10), medium (r = .30), or large (r = .50) (cf.⁷⁰).

were nominated in most countries with high frequency suggests at least some generalizability of the salience of these protagonists in different parts of the world. These three protagonists represent generalizable categories influencing how people lead their lives, providing leadership (heads of state), expert opinions on ways to overcome the specific challenge (physicians), or opposition to the dominant response (protest movements).

Other protagonists were also frequently perceived as relevant; some who were also trying to actively manage the pandemic (e.g., political entities, such as governments, medical expert advisors, and NGOs); and some who were disproportionately affected by the pandemic (e.g., vulnerable groups, such as elderly and youth). Interestingly, protagonists who were perceived to be partially responsible for the health crisis in other studies (e.g. ¹⁶) were not nominated. Which of these other protagonists emerged as relevant varied across nations—a finding which we were only able to observe thanks to our participant-led nomination approach and coverage of 35 countries.

Investigating how these protagonists were perceived on SCM dimensions provided valuable novel insights, too. Comparing the social perception of protagonists *within* countries revealed that heads of state overwhelmingly received negative warmth and competence evaluations. Participants indicated that they felt heads of state tended to not have their best interests at heart and lacked ability to effectively deal with the pandemic. Overall, other political protagonists beyond heads of state who were nominated as relevant in different countries were also not perceived in a positive light. This observation fits with findings suggesting that politicians are perceived less favorably than other social groups^{25,47}. Increasingly, people feel politically alienated in many democratic states^{48,49}, and the pandemic has likely exacerbated this trend⁵⁰. Notable exceptions to this overall finding include the countries China, Russia, and Uzbekistan—non-democratic regimes in which participants might have felt compelled to suppress any expression of disapproval, Italy and USA—democratic regimes with a recent change of heads of state, so people might be more willing to give their leadership 'the benefit of the doubt'—and Germany—a country in which the head of state had accrued considerable popularity beyond party lines over the 16 years in which she was in power⁵¹. Overall, our results suggest heads of state would do well to project their benevolent intentions and their capability to enact them in the pandemic context and beyond.

Another key observation regarding the social perception of protagonists *within* countries was that physicians received comparatively positive evaluations on both warmth and competence dimensions across all countries. Relatedly, many other health-related protagonists beyond physicians were also evaluated positively on both dimensions. This highly consistent finding across all investigated countries fits well with public displays of the appreciation of health care workers across the globe who were confronted with the herculean task of dealing with millions infected with a new disease^{52–55}. A further novel finding was that protest movements were negatively evaluated on warmth and competence across all investigated countries. This is perhaps unsurprising, since the COVID-19 protest movements usually represent a deviant, non-conforming minority threatening the societal group consensus, which is often sanctioned with negative evaluations^{56,57}.

Despite the *within*-country trends described above, there was substantial variance in the social perception of the key protagonists *across* countries. Thus, although the trends within countries to appreciate or devalue a group is largely consistent, the extent of these trends varies greatly between them. Our findings provide valuable groundwork for further research investigating why these differences in perceptions across countries may exist. They also provide some initial guidance for multi-lateral organizations working in different countries about which protagonists appear particularly benevolent and capable in the global COVID-19 crisis.

Finally, we examined how the perceptions of the three key protagonists related to pandemic-related behaviors—both generally and targeted at the protagonists themselves. All our pre-registered hypotheses were confirmed. As expected, the higher any protagonist was perceived on warmth and competence, the more participants intended to support them, and the less they intended to oppose them. This finding provides robust support for the basic tenets of the SCM and theoretical extensions we based this research on 20,21.

Going beyond these predictions and integrating insights of other streams of literature, we are the first to show that high warmth and competence evaluations of protagonists advocating for protective measures (head of state, physicians) were associated with support for health preventative behaviors, such as washing hands, social distancing, and getting vaccinated. High warmth and competence evaluations of protagonists opposed to protective measures (e.g., protest movements) were associated with opposition to the same. As expected, the attitude-behavior link was strongest when both were on the same level of specificity. Accordingly, the associations between the specific perceptions of protagonists and specific behaviors which are targeted at the protagonist in question were larger than the association with general pandemic-related behavior. Nonetheless, this suggests that the side of a societal divide on which people might find themselves at least partially colors the way they tend to view salient protagonists associated with the topic, which in turn is connected to associated behaviors. We believe the finding will be of interest to researchers and policymakers, as our research can guide recommendations on how key protagonists should act in public and serve as a starting point to design effective interventions to motivate desirable societal outcomes—in this health crisis, and similar crises in the future. Such interventions may highlight the good intentions (warmth) and ability (competence) of key protagonists within the respective society that advocate for health preventative behaviors, while undermining the warmth and competence of protagonists that reject such behaviors. This should result in improved health outcomes. These interventions might be inspired by experimental research manipulating warmth and competence perceptions⁵⁸

Our study has many strengths, including a strong theoretical base on which we built our pre-registered hypotheses; a participant-informed approach; rich data from 35 countries from six continents collected during an ongoing pandemic; and sophisticated statistical modeling and open code that boost confidence in the reliability, validity, reproducibility and replicability of our findings. In addition, we have developed a tool to analyze data structured similar to ours which we share in the supplementary files, as well as a ShinyApp, which helps navigating our rich findings. Nonetheless, there are many ways future research can build on ours.

Our data structure is cross-sectional, which limits our ability to draw causal conclusions when it comes to the link between social perceptions and pandemic-related behaviors. Moreover, alternative explanations of our results are possible. Pandemic-related behavior might be directly influenced by the social perception of key protagonists independently of the regulations that protagonists propagated. We cannot rule out that third variables shown to be associated with containment measures—including self-interest, pro-sociality, religiosity, conspiracy beliefs, trust, national identification, perceived effectiveness, and quality of institutions^{7–14} may independently be associated with the social perception of protagonists and the adherence to containment measures and thus confound the relationship. While most research in the social perception domain is cross-sectional like ours⁵⁹, both theory and empirical work suggest that social perception is likely to engender behavioral intentions and behavior^{21,29}. Future research could follow up on ours with longitudinal and experimental designs to show whether this assumption holds in this context as well.

We followed the common practice in the SCM literature to utilize convenience sampling⁵⁹. Early work has shown that warmth and competence evaluations are not dependent on sampling strategy²⁰, making convenience sampling a useful and efficient way to obtain data. Future research could attempt to replicate our results with nationally representative samples.

Data collection start and end dates varied by a couple of weeks across countries, which means that the societies from which the data stem were at slightly different stages of the pandemic. Given the nature of the pandemic, where onset, infection rates, and local preventive and curative efforts varied greatly between countries to begin with, as well as different geographic and seasonal characteristics of the included countries, countries would also have been in different stages of the pandemic if start and end dates would have been perfectly aligned. Moreover, the containment measures imposed varied from country to country, sometimes also within country during data collection. Thus, future research could investigate whether the stage of the pandemic might impact results in one way or another.

There is more that future research could explore: We have seen that the social perception of one and the same protagonist can vary significantly between country contexts, reflected in significantly different warmth and competence means across countries for heads of state, physicians, and protest movements. Our results also suggest that there was substantial variance in the relationship between social perception and pandemic-related behavior and behavioral intentions across countries. Future research could explore why that is.

What is more, our research was limited to the investigation of our research questions and predictions in the COVID-19 pandemic context. As such, we encourage research to investigate to what extent our findings might be specific to the present pandemic context or generalize to other global crises. Given the current concerning developments associated with other health crises, such as monkeypox⁶⁰, climate change crises, such as heat waves, droughts, and extreme precipitation⁶¹, as well as armed conflicts, such as wars⁶², we believe it would be valuable to see to what extent our findings translate to these and other large-scaled challenges as well.

Conclusion

The COVID-19 pandemic triggered massive changes across the globe. Among them, new individuals, groups, social movements, and organizations arose in public discourses. We have tested and shown for the first time that across 35 countries there are some universals and differences when it comes to which protagonists are perceived as relevant in the pandemic context, as well as how they are evaluated within and across countries. We are the first to show that the evaluation of these protagonists systematically relates to pandemic-related behaviors and behavioral intentions. The higher a protagonist was evaluated on warmth and competence, the more participants intended to support the protagonist, and the less they intended to oppose them. Moreover, high warmth and competence evaluations of protagonists translated into pandemic-related behaviors in line with the prototypical stance of the protagonist on the matter. We hope our findings contribute to further theory development and inspire both researchers and policymakers interested in designing interventions to motivate desirable health outcomes.

Methods

This study received ethical clearance from the institutional review board of the Department of Psychology of Durham University on 01/06/2021, and was preregistered before data analysis on 10/12/2021, https://osf.io/szc6k. All methods were performed in accordance with the relevant guidelines and regulations, including the American Psychological Association and Declaration of Helsinki. Informed consent was obtained from all participants. For online supplementary material (OSM), including complete materials, protocols, outputs, and code, see the Open Science Framework (OSF) project page, https://osf.io/3fmw2.

Sample and procedure. We collected data from N=12,553 participants living in 35 different countries. Following established stereotype content model (SCM) procedures⁶³, we established a two-stage research procedure in each country, including the initial identification of relevant protagonists in the COVID-19 pandemic (pilot study; N=1016) and the subsequent main survey (N=11,537). Following recommendations⁵⁹, we recruited about N≥300 participants per country using convenience sampling for the main survey, in some cases in return for a small monetary incentive or course credit. For a list of included countries and the samples' demographic composition for both the pilot study and main survey, see Table 4.

Data collection periods varied between countries (15/05/2021-26/01/2022 for the pilot study, 19/08/2021-23/03/2022 for the main survey). Most data were collected using online surveys with sporadic paper-pencil surveys. All study materials were translated into other languages following a parallel translation procedure (TRAPD)⁶⁴.

In the pilot study, we asked participants to nominate "as many individuals, groups of people, organizations and movements as [they] can when [they] think of the COVID-19 pandemic in [Country]" in an open-ended question format (see OSM-6 on OSF-page for complete questionnaires). These nominations were summarized

	Pilo	t study				Main survey								
		Callaction	Age		Gender					Age		Gender		
Country	n	Collection period	M (SD)	Range	Male (%)	Female (%)	Other (%)	n	Collection period	M (SD)	Range	Male (%)	Female (%)	Other (%)
Argentina	21	30/06/2021- 03/07/2021	33.4 (11.5)	23-67	6 (28.6)	15 (71.4)	-	273	19/08/2021- 23/02/2022	27.6 (13.5)	18-81	79 (28.9)	179 (65.6)	6 (2.2)
Armenia	28	02/06/2021- 14/06/2021	31.9 (9.9)	21-55	16 (57.1)	12 (42.9)	-	286	09/11/2021- 17/01/2022	23.9 (8.4)	18-64	59 (20.6)	146 (51.1)	20 (7.0)
Australia	30	21/05/2021- 15/06/2021	35.8 10.2)	19–58	6 (20.0)	22 (73.3)	1 (3.3)	205	26/10/2021- 31/01/2022	29.6 (8.6)	18-54	38 (18.6)	166 (81.0)	1 (0.5)
Austria	25	31/05/2021- 03/06/2021	27.5 (4.2)	23-38	11 (44.00)	14 (56.00)	-	311	15/09/2021- 04/02/2022	27.0 (7.0)	18-60	85 (27.3)	206 (66.2)	12 (3.9)
Belgium	28	31/05/2021- 01/06/2021	39.5 (11.0)	19-67	3 (10.71)	24 (85.71)	-	316	01/10/2021- 30/11/2021	42.5 (9.0)	18-76	74 (23.4)	225 (71.2)	9 (2.9)
Bosnia & Herzego- vina	25	28/05/2021- 01/06/2021	38.4 (10.1)	23-64	9 (36.00)	16 (64.00)	-	293	07/12/2021- 24/01/2022	44.0 (9.6)	18-69	103 (35.2)	164 (56.0)	3 (1.02)
Brazil	31	05/06/2021- 08/06/2021	43.2 (9.9)	26-60	7 (22.58)	24 (77.42)	-	665	29/09/2021- 08/03/2022	30.1 (4.3)	18-59	451 (67.8)	75 (11.3)	59 (8.9)
Bulgaria	36	11/06/2021- 23/06/2021	38.0 (11.2)	25-66	6 (16.7)	26 (72.2)	-	227	09/02/2022- 23/03/2022	33.8 (12.6)	18-74	70 (30.8)	139 (61.2)	3 (1.3)
Canada	38	05/07/2021- 09/07/2021	20.7 (1.8)	18-27	7 (18.4)	31 (81.6)	-	366	08/09/2021- 11/10/2021	20.8 (3.4)	18-45	52 (14.2)	307 (83.9)	3 (0.8)
China	24	09/08/2021- 11/08/2021	28.1 (10.0)	19-48	7 (29.2)	17 (70.8)	-	255	06/11/2021- 08/01/2022	28.8 (11.0)	18-57	70 (27.5)	161 (63.1)	3 (1.2)
Cyprus (GCC)	26	20/06/2021- 27/06/2021	42.0 (14.5)	18-75	9 (34.6)	17 (65.4)	-	285	21/12/2021- 21/02/2022	29.5 (12.2)	18-73	83 (29.1)	195 (68.4)	-
Cyprus (TCC)	37	04/10/2021- 10/10/2021	37.5 (10.3)	20-41	17 (46.0)	20 (54.1)	-	295	25/11/2021- 03/03/2022	35.0 (16.5)	18-85	106 (35.9)	146 (49.5)	14 (4.8)
Czech Republic	25	31/05/2021- 02/06/2021	37.6 (13.1)	20-59	7 (28.0)	18 (72.0)	-	407	20/09/2021- 29/11/2021	32.6 (10.0)	21-73	248 (61.0)	150 (36.9)	3 (0.7)
Finland	30	03/08/2021- 26/01/2022 ^a	41.5 (14.4)	23-78	6 (20.0)	22 (73.3)	1 (3.3)	293	02/02/2022- 01/03/2022	37.2 (12.1)	19-74	101 (34.5)	172 (58.7)	12 (4.1)
France	36	26/05/2021- 06/06/2021	34.4 (13.6)	21-65	15 (41.7)	21 (58.3)	-	287	21/09/2021- 03/01/2022	40.8 (17.7)	18-81	82 (28.6)	181 (63.1)	6 (2.1)
Georgia	30	02/06/2021- 04/06/2021	44.1 (9.3)	27-62	6 (20.0)	24 (80.0)	-	286	25/08/2021- 14/01/2022	30.0 (12.3)	18-71	39 (13.6)	150 (52.5)	19 (6.6)
Germany	29	04/06/2021- 13/06/2021	40.1 (13.9)	20-61	11 (37.9)	17 (58.6)	-	351	19/09/2021- 19/10/2021	34.3 (11.2)	18-67	71 (20.2)	232 (66.1)	31 (8.8)
Ghana	32	28/05/2021- 01/06/2021	33.3 (7.5)	23-52	19 (59.4)	13 (40.6)	-	309	18/11/2021- 23/03/2022	22.4 (4.9)	18-60	70 (22.7)	201 (65.1)	19 (6.2)
Ireland	32	15/07/2021	40.7 (18.0)	19-72	24 (75.0)	8 (25.0)	-	535	29/09/2021- 02/12/2021	23.7 (8.9)	18-72	193 (36.1)	328 (61.3)	6 (1.1)
Italy	27	24/05/2021- 01/06/2021	25.3 (9.7)	20-55	10 (37.1)	16 (59.3)	1 (3.7)	290	20/09/2021- 14/01/2022	28.8 (11.9)	18-86	117 (40.4)	165 (56.9)	3 (1.0)
Kazakhstan	39	24/05/2021- 02/06/2021	43.5 (11.5)	18-65	18 (46.2)	21 (53.9)	-	270	27/09/2021- 20/02/2022	31.1 (10.9)	18-64	72 (26.7)	125 (46.3)	19 (7.0)
New Zealand	29	18/06/2021- 28/06/2021	30.6 (8.7)	18-56	13 (44.8)	16 (55.2)	-	288	17/09/2021- 24/01/2022	28.1 (11.8)	18-69	93 (32.3)	187 (65.0)	5 (1.7)
Norway	48	01/06/2021- 29/06/2021	40.0 (8.3)	23-72	17 (35.4)	29 (60.4)	-	238	20/09/2021- 01/12/2021	28.5 (7.3)	20-71	67 (28.2)	166 (69.8)	2 (0.8)
Poland	22	18/06/2021- 21/06/2021	31.3 (8.7)	20-46	6 (27.3)	16 (72.7)	-	436	16/11/2021- 10/12/2021	25.6 (7.7)	18-52	56 (12.8)	372 (85.3)	5 (1.2)
Portugal	24	24/05/2021- 11/06/2021	42.9 (13.7)	23-75	7 (29.2)	17 (70.8)	-	293	31/08/2021- 03/01/2022	40.2 (16.3)	18-80	87 (29.7)	187 (63.8)	11 (3.8)
Romania	31	02/06/2021- 12/06/2021	30.5 (13.2)	21-70	6 (19.4)	25 (80.7)	-	307	21/09/2021- 30/11/2021	27.4 (10.8)	18-71	70 (22.8)	199 (64.8)	5 (1.6)
Russia	35	16/05/2021- 19/05/2021	37.8 (12.0)	18-73	20 (57.1)	15 (42.9)	-	325	22/10/2021- 06/12/2021	35.3 (10.0)	18-76	162 (49.9)	124 (38.2)	15 (4.6)
Slovakia	21	24/06/2021- 30/06/2021	44.7 (16.4)	21-74	7 (33.3)	14 (66.7)	-	357	07/11/2021- 07/12/2021	40.1 (16.9)	18-85	151 (42.3)	198 (55.5)	5 (1.4)
Spain	20	24/06/2021- 14/07/2021	40.3 (12.7)	21-68	8 (40.0)	12 (60.0)	-	327	13/12/2021- 16/12/2021	29.8 (9.8)	18-58	162 (49.5)	158 (48.3)	5 (1.5)
Switzerland	20	01/06/2021- 18/06/2021	42.0 (12.0)	23-71	7 (35.0)	13 (65.0)	-	347	30/11/2021- 06/02/2022	39.4 (16.8)	18-84	172 (49.6)	144 (41.5)	18 (5.2)
Turkey	29	15/07/2021- 16/07/2021	25.1 (4.6)	19-38	7 (24.14)	22 (75.86)	-	330	28/09/2021- 24/12/2021	26.1 (10.3)	18-76	90 (27.3)	220 (66.7)	8 (2.4)
UK	22	24/06/2021- 10/08/2021	24.6 (4.2)	19-34	3 (13.6)	19 (86.4)	-	339	04/11/2021- 21/12/2021	25.5 (11.8)	18-79	70 (20.7)	265 (78.2)	2 (0.6)
Continued	1	<u>I</u>	1	1	1	1		1			1	1	1	1

	Pilot	t study					Main survey							
			Age	Gender					Age		Gender			
Country	n	Collection period	M (SD)	Range	Male (%)	Female (%)	Other (%)	n	Collection period	M (SD)	Range	Male (%)	Female (%)	Other (%)
Ukraine	29	18/06/2021- 28/06/2021	34.2 (11.7)	19–57	5 (17.2)	24 (82.8)	-	455	26/10/2021- 01/11/2021	31.2 (10.6)	18-69	74 (16.3)	254 (55.8)	61 (13.4)
USA	33	19/06/2021- 20/06/2021	33.6 (13.2)	18-70	11 (33.3)	21 (63.6)	1 (3.0)	306	30/09/2021- 04/10/2021	32.5 (9.3)	18-74	167 (54.6)	129 (42.2)	8 (2.6)
Uzbekistan	24	15/05/2021- 20/05/2021	31.1 (11.9)	18-67	13 (54.2)	11 (45.8)	-	384	30/09/2021- 21/12/2021	23.1 (8.8)	18-72	62 (16.2)	212 (55.2)	16 (4.2)

Table 4. Demographic composition for each country in the pilot study and main survey. Percentages may not add up to 100% for gender due to the exclusion of missings or 'prefer not to say' responses. Data were collected online in all countries, with the exception of the main survey in Turkey, where we partially used paper-and-pencil questionnaires. ^aData collection was paused from 13/08/2021 to 19/01/2022.

into distinct, specific categories and rank-ordered according to frequency of nomination. Reviewing the relevant protagonists in the different countries, we identified three key protagonists who were nominated in almost all countries: (I) the heads of state; (II) physicians; (III) protest movements. We included these three protagonists in the main survey in all countries to investigate cross-country differences in the social perception of these protagonists and links to general and protagonist-specific pandemic-related behaviors. Additionally, nine protagonists from the individual country nominations were included in the main survey based on their nomination frequency, distinctiveness, and societal relevance.

The main survey included the social perception (i.e., warmth and competence assessments) of the twelve protagonists, various COVID-19-related behavioral intentions, and further variables not relevant to this study (see OSM-6).

Measures. Social perception. Based on the SCM²⁰, we used perceived warmth and competence scales as measures for social perception. Many SCM scales have been proposed, with some items generally performing better than others, and some being only very narrowly applicable to certain protagonists (e.g., individuals, social groups, or organizations⁵⁹). Thus, based on their performance in previous studies⁵⁹ and expert discussions with leading SCM researchers in the field, we proposed six traits each assessing warmth (e.g., good-natured, cooperative) and competence (e.g., capable, competent) which are equally applicable to different types of protagonists. Both scales used a 5-point Likert scale. In line with previous research²⁰, we asked participants for society's rather than their personal perspective on protagonists. This operationalization has been shown to produce equivalent results in samples of different compositions (e.g., student and general population samples) within the same country context²⁰, which aligned well with our convenience sampling strategy (see⁶⁵, for a discussion).

Pandemic-related behaviors. We measured three different facets of pandemic-related behaviors: Support and opposition behavior (intentions) towards the key protagonists 'heads of state', 'physicians', and 'protest movements'; compliance with general COVID-19 prevention measures; and vaccination behavior. Behavior (intentions) towards the three key protagonists were assessed using a support (five items, e.g., supporting the actions of [key protagonist] with relation to the COVID-19 pandemic) and an opposition subscale (three items, e.g., having actively defied the instructions given by [key protagonist] regarding the COVID-19 pandemic) answered on a 5-point Likert scale.

To assess compliance with general COVID-19 prevention measures, we used a list of up to eleven behaviors (e.g., keeping distance, using pandemic-related smartphone applications, adhering to curfews) adapted from the GESIS Panel⁶⁶. The scale was adapted to country-specific conditions by excluding behaviors that were not applicable to countries (e.g., adhering to curfews was dropped if there were no curfews). We asked participants to indicate which behaviors they have shown in the past six months and computed a relative score of prevention measures that participants adhered to (ranging from 0 adhered to none, to 1 adhered completely).

To assess vaccination behavior, we asked participants if they had already received a vaccination against COVID-19 (yes/no), and if so, how many doses they had received and how many doses are required for full effectiveness of the vaccine (1/2/>2). We combined responses into one vaccination behavior indicator with three levels: Not vaccinated (0), partially vaccinated (1), and fully vaccinated (2).

Analytical strategy. We used IBM-SPSS (Version 27), Mplus (Version 8.5 or above) and R (Version 4.04.5 or higher, packages MplusAutomation, openxlsx, rstudioapi) for data analysis. We excluded participants from analysis who did not live in the country of data collection during the COVID-19 pandemic or who indicated not to have answered truthfully. Participants could skip questions they did not want to answer. We used robust full-information maximum likelihood estimators (MLR) in all quantitative analyses, which is a recommended procedure to estimate missing values based on the observed variance covariance matrix⁶⁷.

To identify relevant protagonists who were salient in the COVID-19 pandemic, we used content analysis to summarize and quantify the different relevant protagonists across all countries²⁰. For the remaining analyses, as an initial step, we conducted confirmatory factor analysis (CFA) for the multi-item scales warmth, competence, supportive and opposing behavior (intentions) to ensure adequate scale reliability and dimensionality. We fitted

and adapted the CFAs separately for each country, resulting in scales that are not completely comparable in meaning (i.e., emic concepts⁶⁸). Nonetheless, following previous research⁶⁵, the warmth and competence scales were kept identical for all protagonists within each country when investigating how protagonists were perceived within countries and identical for each key protagonist across all countries when investigating how protagonists are perceived across countries to ensure equivalence of meaning for each comparison. To identify the best measurement model for each set of analysis, we developed an automation tool in R, which we describe and provide in more detail in OSM-2. In brief, the tool was tasked to find the best fitting and most parsimonious measurement model within each set of analyses (i.e., the ideal solution for all the protagonists within countries, or identical key protagonists across countries) based on pre-defined parameters we describe in the analysis plan document in OSM-1. We excluded protagonists from the respective analysis if we could not establish an adequately fitting CFA model. To compare the protagonists' social perception within and across countries for each key protagonist, we ran fixed alignment optimization procedures⁴⁵, which generate a mathematically optimized measurement invariance pattern to ensure meaningful comparability of the latent mean scores for warmth and competence for each protagonist. To investigate how social perceptions of the key protagonists relate to pandemic-related behavior (intentions), we fit a series of models for each country and key protagonist correlating warmth and competence with the different pandemic-related behaviors (intentions). We optimized the measurement models for the behavior intention measures for each key protagonist in each country separately using the same criteria as for SCM measures. The separate correlation coefficients were summarized using meta-analysis⁶⁹ to examine whether warmth and competence related to pandemic-related behavior (intentions) in the expected way. Details on analytical procedures are reported in OSM-1.

Data availability and open science statement

The analyses for this article were preregistered on 10th Dec 2021 at the Open Science Framework, see https://osf.io/szc6k. All materials, data and analysis code are provided on the article's Open Science Framework project page, see https://osf.io/3fmw2/. A comprehensive overview of the findings of this article was published in the ShinyApp https://jaherzig.shinyapps.io/COVID19-protagonists/.

Received: 30 August 2022; Accepted: 28 November 2022

Published online: 08 December 2022

References

- 1. Davies, S. Pandemics and the consequences of COVID-19. Econ. Aff. 40, 131-137 (2020).
- 2. Mathieu, E. et al. A global database of COVID-19 vaccinations. Nat. Hum. Behav. 5, 947-953 (2021).
- 3. Douglas, K. M. COVID-19 conspiracy theories. Group Process. Intergroup Relat. 24, 270-275 (2021).
- 4. Søraa, R. A. et al. Othering and deprioritizing older adults' lives: Ageist discourses during the COVID-19 pandemic. Eur. J. Psychol. 16, 532–541 (2020).
- 5. Khan, M. L., Malik, A., Ruhi, U. & Al-Busaidi, A. Conflicting attitudes: Analyzing social media data to understand the early discourse on COVID-19 passports. *Technol. Soc.* **68**, 101830 (2022).
- Pascual-Ferrá, P., Alperstein, N., Barnett, D. J. & Rimal, R. N. Toxicity and verbal aggression on social media: Polarized discourse on wearing face masks during the COVID-19 pandemic. *Big Data Soc.* 8, 205395172110235 (2021).
- 7. Burke, P. F., Masters, D. & Massey, G. Enablers and barriers to COVID-19 vaccine uptake: An international study of perceptions and intentions. *Vaccine* **39**, 5116–5128 (2021).
- 8. Dong, G. et al. Self-interest bias in the COVID-19 pandemic: A cross-cultural comparison between the United States and China. J. Cross-Cult. Psychol. 52, 663–679 (2021).
- 9. Enea, V. et al. Intentions to be vaccinated against COVID-19: The role of prosociality and conspiracy beliefs across 20 countries. *Health Commun.* **0**, 1–10 (2022).
- 10. Pagliaro, S. et al. Trust predicts COVID-19 prescribed and discretionary behavioral intentions in 23 countries. PLoS ONE 16, e0248334 (2021).
- 11. Romano, A. et al. Cooperation and trust across societies during the COVID-19 pandemic. J. Cross-Cult. Psychol. **52**, 622–642 (2021).
- 12. Schumpe, B. M. *et al.* Predictors of adherence to public health behaviors for fighting COVID-19 derived from longitudinal data. *Sci. Rep.* **12**, 3824 (2022).
- 13. Van Bavel, J. J. et al. National identity predicts public health support during a global pandemic. Nat. Commun. 13, 517 (2022).
- 14. Zhu, N., Smetana, J. G. & Chang, L. Acceptance of society-level and individual-level preventive measures during the COVID-19 pandemic among college students in three societies. *J. Cross-Cult. Psychol.* **52**, 606–621 (2021).
- Visintin, E. P. Contact with older people, ageism, and containment behaviours during the COVID -19 pandemic. J. Commu. Appl. Soc. Psychol. 31, 314–325 (2021).
- Alston, L., Meleady, R. & Seger, C. R. Can past intergroup contact shape support for policies in a pandemic? Processes predicting endorsement of discriminatory Chinese restrictions during the COVID-19 crisis. Group Process. Intergroup Relat. 25, 122–132 (2022).
- 17. Ahluwalia, S. C., Edelen, M. O., Qureshi, N. & Etchegaray, J. M. Trust in experts, not trust in national leadership, leads to greater uptake of recommended actions during the COVID-19 pandemic. Risk Hazards Crisis Public Policy 12, 283–302 (2021).
- 18. Siegrist, M., Earle, T. C. & Gutscher, H. Test of a trust and confidence model in the applied context of electromagnetic field (EMF) risks. *Risk Anal.* 23, 705–716 (2003).
- 19. Wynen, J. et al. Taking a COVID-19 vaccine or not? Do trust in government and trust in experts help us to understand vaccination intention? Adm. Soc. https://doi.org/10.1177/00953997211073459 (2022).
- Fiske, S. T., Cuddy, A. J. C., Glick, P. & Xu, J. A model of (often mixed) stereotype content: Competence and warmth respectively follow from perceived status and competition. J. Pers. Soc. Psychol. 82, 878–902 (2002).
- Cuddy, A. J. C., Fiske, S. T. & Glick, P. The BIAS map: Behaviors from intergroup affect and stereotypes. J. Pers. Soc. Psychol. 92, 631–648 (2007).
- 22. Abele, A. E., Ellemers, N., Fiske, S. T., Koch, A. & Yzerbyt, V. Navigating the social world: Toward an integrated framework for evaluating self, individuals, and groups. *Psychol. Rev.* 128, 290–314 (2021).
- Froehlich, L. & Schulte, I. Warmth and competence stereotypes about immigrant groups in Germany. PLoS ONE 14, e0223103 (2019).

- 24. Kotzur, P. F., Friehs, M.-T., Asbrock, F. & van Zalk, M. H. W. Stereotype content of refugee subgroups in Germany. Eur. J. Soc. Psychol. 49, 1344–1358 (2019).
- 25. Friehs, M. T., Aparicio-Lukassowitz, F. & Wagner, U. Stereotype content of occupational groups in Germany. *J. Appl. Soc. Psychol.* **52**, 459–475 (2022).
- 26. He, J. C., Kang, S. K., Tse, K. & Toh, S. M. Stereotypes at work: Occupational stereotypes predict race and gender segregation in the workforce. *J. Vocat. Behav.* 115, 103318 (2019).
- 27. Kervyn, N., Chan, E., Malone, C., Korpusik, A. & Ybarra, O. Not all disasters are equal in the public's eye: The negativity effect on warmth in brand perception. Soc. Cogn. 32, 256–275 (2014).
- 28. Fiske, S. T., Nicolas, G. & Bai, X. The stereotype content model: How we make sense of individuals and groups. In *Social Psychology: Handbook of Basic Principles* 3rd edn (eds Van Lange, P. A. M. et al.) 392–410 (The Guilford Press, 2021).
- 29. Sevillano, V. & Fiske, S. T. Stereotypes, emotions, and behaviors associated with animals: A causal test of the stereotype content model and BIAS map. *Group Process. Intergroup Relat.* 22, 879–900 (2019).
- 30. Bick, N., Froehlich, L., Frieĥs, M.-T., Kotzur, P. F., & Landmann, H. Social evaluation at a distance Facets of stereotypecontent about student groups in higher distance education. *Int. Rev. Soc. Psychol.* 35, 12 (2022).
- 31. Tajfel, H. & Turner, J. An integrative theory of intergroup conflict. In *Organizational Identity: A Reader* (eds Hatch, M. J. & Schultz, M.) 56–65 (Oxford University Press, 1979).
- 32. Koch, A. et al. Groups' warmth is a personal matter: Understanding consensus on stereotype dimensions reconciles adversarial models of social evaluation. J. Exp. Soc. Psychol. 89, 103995 (2020).
- 33. Bandura, A. Social Foundations of Thought and Action: A Social Cognitive Theory (Prentice-Hall, Inc, 1986).
- 34. Zaccaro, S. J., Blair, V., Peterson, C. & Zazanis, M. Collective efficacy. In Self-efficacy, Adaptation, and Adjustment (ed. Maddux, J. E.) 305–330 (Springer, 1995).
- Lee, K., Worsnop, C. Z., Grépin, K. A. & Kamradt-Scott, A. Global coordination on cross-border travel and trade measures crucial to COVID-19 response. *Lancet* 395, 1593–1595 (2020).
- Miskulin, M. et al. Vaccination attitudes and experiences of medical doctors in Croatia amid the COVID-19 pandemic: A social roles conflict? Vaccines 10, 399 (2022).
- 37. Young, M., Marotta, R., Lee, I., Phan, J. & Jacobs, R. J. Differences in attitudes of front-line clinicians, healthcare workers, and non-healthcare workers toward COVID-19 safety protocols. *Cureus* 14, e20936 (2022).
- 38. Ullah, I., Khan, K. S., Tahir, M. J., Ahmed, A. & Harapan, H. Myths and conspiracy theories on vaccines and COVID-19: Potential effect on global vaccine refusals. *Vacunas* 22, 93–97 (2021).
- 39. Ajzen, I., Fishbein, M., Lohmann, S. & Albarracín, D. The influence of attitudes on behavior. In *The Handbook of Attitudes* (eds Albarracín, D. *et al.*) 173–221 (Lawrence Erlbaum Associates Publishers, 2005).
- Albarracin, D. et al.) 1/3–221 (Lawrence Erlbaum Associates Publishers, 2005).
 40. Ajzen, I. & Fishbein, M. The prediction of behavior from attitudinal and normative variables. *J. Exp. Soc. Psychol.* 6, 466–487 (1970).
- 41. Ajzen, I. & Fishbein, M. Attitude-behavior relations: A theoretical analysis and review of empirical research. *Psychol. Bull.* **84**, 888–918 (1977).
- 42. Henrich, J., Heine, S. J. & Norenzayan, A. Beyond WEIRD: Towards a broad-based behavioral science. *Behav. Brain Sci.* 33, 111–135 (2010).
- 43. Brunswik, E. Representative design and probabilistic theory in a functional psychology. Psychol. Rev. 62, 193-217 (1955).
- 44. Brunswik, E. Perception and the Representative Design of Psychological Experiments (University of California Press, 1956).
- 45. Asparouhov, T. & Muthén, B. Multiple-group factor analysis alignment. Struct. Equ. Model. Multidiscip. J. 21, 495–508 (2014).
- 46. Lasco, G. Medical populism and the COVID-19 pandemic. Glob. Public Health 15, 1417-1429 (2020)
- 47. Wagner, U., Friehs, M.-T. & Kotzur, P. F. Das Bild der Polizei bei jungen Studierenden [The image of the police in the eyes of German students]. *Poliz. Wiss.* 3, 16–23 (2020).
- 48. Southwell, P. L. The effect of political alienation on voter turnout, 1964–2000. J. Polit. Mil. Sociol. 36, 131–145 (2008).
- 49. Stoker, G. & Evans, M. The, "democracy-politics paradox": The dynamics of political alienation. *Democr. Theory* 1, 26–36 (2014).
- 50. Bartusevičius, H., Bor, A., Jørgensen, F. & Petersen, M. B. The psychological burden of the COVID-19 pandemic is associated with antisystemic attitudes and political violence. *Psychol. Sci.* 32, 1391–1403 (2021).
- 51. Timoshenkova, E. P. Angela Merkel's leadership lessons: The secret of political longevity (2013–2021). Her. Russ. Acad. Sci. 92, S119–S125 (2022).
- 52. Day, G., Robert, G., Leedham-Green, K. & Rafferty, A. M. An outbreak of appreciation: A discursive analysis of tweets of gratitude expressed to the National Health Service at the outset of the COVID-19 pandemic. *Health Expect.* 25, 149–162 (2022).
- 53. Garcia, L. P. Gratidão ao sistema único de saúde do Brasil. *Epidemiol. E Serviços Saúde* **29**, e2020333 (2020).
- 54. Rahaman, Md. S., Rahman, Md. M., Ali Reza, S. M., Reza, M. N. & Chowdhury, Md. S. Thank you, COVID-19: Positive social psychology towards the new normal. *J. Public Aff.* https://doi.org/10.1002/pa.2766 (2021).
- 55. Yun, E. K., Kim, J. O., Byun, H. M. & Lee, G. G. Topic modeling and keyword network analysis of news articles related to nurses before and after "the Thanks to You Challenge" during the COVID-19 pandemic. *J. Korean Acad. Nurs.* 51, 442–453 (2021).
- 56. Festinger, L. Informal social communication. *Psychol. Rev.* 57, 271–282 (1950).
- 57. Festinger, L. A theory of social comparison processes. Hum. Relat. 7, 117–140 (1954).
- 58. Cornwell, J. F. M., Bajger, A. T. & Higgins, E. T. Judging political hearts and minds: How political dynamics drive social judgments. Pers. Soc. Psychol. Bull. 41, 1053–1068 (2015).
- 59. Friehs, M.-T. et al. Examining the structural validity of stereotype content scales: A preregistered re-analysis of published data and discussion of possible future directions. Int. Rev. Soc. Psychol. 35, 1–18 (2022).
- 60. Bunge, E. M. et al. The changing epidemiology of human monkeypox: A potential threat? A systematic review. PLoS Negl. Trop. Dis. 16, e0010141 (2022).
- 61. Raju, E., Boyd, E. & Otto, F. Stop blaming the climate for disasters. Commun. Earth Environ. 3, 1-2 (2022).
- 62. Lichterman, A. The peace movement and the Ukraine war: Where to now? *J. Peace Nucl. Disarm.* **5**, 185–197 (2022).
- 63. Fiske, S. T. & North, M. S. Measures of stereotyping and prejudice. In *Measures of Personality and Social Psychological Constructs* (eds Boyle, G. J. et al.) 684–718 (Academic Press, 2015).
- 64. Harkness, J. Questionnaire translation. In Cross-Cultural Survey Methods (eds Harkness, J. et al.) 35-36 (Wiley, 2003).
- 65. Kotzur, P. F. et al. 'Society thinks they are cold and/or incompetent, but I do not': Stereotype content ratings depend on instructions and the social group's location in the stereotype content space. Br. J. Soc. Psychol. 59, 1018–1042 (2020).
- 66. GESIS Panel Team. GESIS panel special survey on the coronavirus SARS-CoV-2 outbreak in Germany, ZA5667 Datenfile Version 1.1.0. GESIS Datenarchiv https://doi.org/10.4232/1.13520 (2020).
- 67. Enders, C. K. & Bandalos, D. L. The relative performance of full information maximum likelihood estimation for missing data in structural equation models. Struct. Equ. Model. Multidiscip. J. 8, 430–457 (2001).
- 68. Brislin, R. W. Comparative research methodology: Cross-cultural studies. *Int. J. Psychol.* 11, 215–229 (1976).
- 69. Goh, J. X., Hall, J. A. & Rosenthal, R. Mini meta-analysis of your own studies: Some arguments on why and a primer on how. Soc. Personal. Psychol. Compass 10, 535–549 (2016).
- 70. Cohen, J. Statistical Power Analysis for the Behavioral Sciences 2nd edn. (Erlbaum, 1988).

Acknowledgements

Maria-Therese Friehs and Patrick F. Kotzur contributed equally to this manuscript and share first authorship. The order of authors was determined based on their contributions to the overall project in line with the CRediT system. For authors with the same qualitative and quantitative level of contribution, the order of authors was based on the alphabetical order of the surnames. The authors thank Jami Anderson-Smith and Pearl Tshimbalanga for their help programming questionnaires, Hale Nur Arslan for digitalizing the main questionnaires for the Turkish data set, Lusine Grygorian for her comments on the pre-registration, and Maria Olkkonen and Zebuniso Kadirova for their help translating materials.

Author contributions

Contributorship according to the CRediT system: M.T.F.: conceptualization, data curation, formal analysis, funding acquisition, investigation, methodology, project administration, resources, supervision, validation, visualization, writing—original draft. P.F.K.: Conceptualization, data curation, formal analysis, funding acquisition, investigation, methodology, project administration, resources, supervision, validation, writing—original draft. C.K.: Data curation, investigation, project administration, software, visualization, writing—review and editing. M.S.: Data curation, formal analysis, software, validation. J.H.: Data curation, software, visualization. A.S.: Conceptualization, methodology, writing—review and editing. S.D.: data curation, formal analysis, software, validation. L.H., D.H., A.R., V.U.: data curation, formal analysis. O.C.: Funding acquisition, resources. M.B., J.D.K., F.D., J.G., D.M., E.R.I., N.J.: Data curation, investigation, writing—review and editing. D.K.: Formal analysis, Methodology, writing—review and editing. G.N., J.O., O.R., B.S.: Data curation, investigation, writing—review and editing. J.B., F.B., S.B.B., A.B., N.D., A.F., F.G., S.G., A.H., G.H., C.H., M.A.H., M.H.R., S.H., K.K., N.K., F.G.M., A.M.A., M.M.M., E.M., L.M.S., A.M.I., N.M., F.N., J.N., M.O., S.P., A.P., C.P., Y.Q., M.R., A.S., K.S., S.S., Y.S., A.S.H., A.S., E.T.K., C.V.T., L.V., I.Y., V.Y.: Data curation, investigation.

Funding

Open Access funding enabled and organized by Projekt DEAL.

Competing interests

The authors declare no competing interests.

Additional information

Correspondence and requests for materials should be addressed to M.-T.F.

Reprints and permissions information is available at www.nature.com/reprints.

Publisher's note Springer Nature remains neutral with regard to jurisdictional claims in published maps and institutional affiliations.

Open Access This article is licensed under a Creative Commons Attribution 4.0 International License, which permits use, sharing, adaptation, distribution and reproduction in any medium or format, as long as you give appropriate credit to the original author(s) and the source, provide a link to the Creative Commons licence, and indicate if changes were made. The images or other third party material in this article are included in the article's Creative Commons licence, unless indicated otherwise in a credit line to the material. If material is not included in the article's Creative Commons licence and your intended use is not permitted by statutory regulation or exceeds the permitted use, you will need to obtain permission directly from the copyright holder. To view a copy of this licence, visit http://creativecommons.org/licenses/by/4.0/.

© The Author(s) 2022, corrected publication 2023